Management and Analysis of Multi Class Traffic in Single and Multi-Band Systems

Husnu S. Narman · Md. Shohrab Hossain · Mohammed Atiquzzaman

Received: May 2014 / Accepted: February 2015

Abstract A recent trend in Internet usage has seen large amounts of multimedia data due to increasingly large numbers of mobile users. To facilitate higher bandwidth, modern mobile routers are capable of supporting simultaneous multi-band, leading to less interference, higher capacity and better reliability. However, there exists neither previous work that attempts to maximize utilization of available bandwidth in order to increase performance of multi-band mobile routers through the sharing of traffic classes among different frequency bands of the multi-band mobile router by scheduling, nor that shows multi-band routers are better than single band routers in realistic scenarios. In this paper, we have proposed a novel scheduling algorithm for multiband mobile routers which transmits different classes of traffic through different frequency bands to achieve improved performance. We have developed an analytical model to perform queuing analysis of the proposed scheduling algorithm for multiband mobile routers and derived various performance metrics, validated by extensive simulations. Our results show that the proposed scheduling model can improve performance by ensuring maximum possible utilization through sharing of capacities among the bands in multi-band systems. We show our results by comparing proposed multi-band scheduling model with single and current multi-band scheduling models.

Husnu S. Narman School of Computer Science, University of Oklahoma, Norman, OK 73019 Tel.: 405-325-4042 Fax: 405-325-4044 E-mail: husnu@ou.edu

Md. Shohrab Hossain Department of Computer Science and Engineering, Bangladesh University of Engineering and Technology Tel.: 880 2 9665650/6503 E-mail: mshohrabhossain@cse.buet.ac.bd

Mohammed Atiquzzaman School of Computer Science, University of Oklahoma, Norman, OK 73019 Tel.: 405-325-8077 Fax: 405-325-4044 E-mail: atiq@ou.edu In addition, we compare single and multi-band mobile routers. It is evident from our results that multi-band systems are not always better than single band systems although multi-band systems are expected to have better performance. Based on the results, we have listed recommendations for selecting single or multi-band systems and allocation policies according to traffic conditions, and their priorities. Our proposed scheduling algorithms and related analysis will help network engineers build next generation mobile routers with higher throughput and utilization, ensuring less packet loss of different classes of traffic.

Keywords Analytical modeling \cdot scheduling algorithm \cdot queuing system \cdot real-time traffic \cdot next generation mobile routers

1 Introduction

In recent years, there has been explosive growth of users accessing large multimedia files (such as, high definition audio, video, images, etc.) over the Internet. Therefore, the bandwidth demand for mobile Internet access is increasing exponentially [1, 2]. To satisfy such a higher bandwidth requirement, today wireless routers are available commercially with simultaneous multi-band support of 2.4 and 5 GHz. Future IEEE 802.11ad (WiGig) tri-band enabled devices, operating in the 2.4, 5 and 60 GHz bands, are expected to deliver data transfer rates up to 7 Gbps [3, 4]. The benefit of using a multi-band in Mobile Router (MR) is less interference, higher capacity and better reliability.

The multi-band MR system is a heterogeneous multi-server system which means each server's service rate is different than the other. Heterogeneity of a system raises a problem: which (arrived) packet should be distributed to which server (namely allocation policy) [5]. *The problem becomes more complex when different classes of packets are considered* since some of the traffic types (such as, real-time) have strict delay constraints [6–8]; some other signaling traffic (required for mobility management) is crucial for maintaining Internet connectivity of the mobile users. Therefore, *flexibility of each class* (i.e., which class can be served by which server), and *priority of class* (i.e., which class can be served first if a server can serve more than one class) can be taken into account.

Current simultaneous multi-band MRs make use of two (2.4 GHz and 5 GHz) for different types of devices in a home network. Exploitation of rarely-used frequency bands in wireless networks reduces interference in heavily-used frequency band, e.g., 2.4 GHz, thereby increasing total capacity of the wireless network. However, they do not attempt to exploit the under-utilized frequency band when other one is flooded with data. Hence, current multi-band systems do not efficiently use bands to make systems more productive. Therefore, it is essential to propose an appropriate scheduling and queue management scheme for the multi-class traffic to ensure the maximum possible utilization of the system resources in multi-band MRs [9]. The *aim* of this work is to propose Band Sharing Scheduling (BSS) to schedule multi class traffic in multi-band MR systems and compare single band and multi-band MRs with different allocation policies and find out under which circumstances, single band or multi-band in MRs system performs better.

There have been several research works [1, 3, 4, 10–15] reported in the literature that attempt to extend single band technology through the use of multiple frequency bands, leading to increased bandwidth while reducing interference. Even though multi-band usage has been widely investigated in cell networks [11, 12, 14], it is a relatively new concept in wireless networks. In cell networks, services are provided for wide range area for many users and bandwidth is shared by multiple users while Wi-Fi only provide services for short range area for several users. Authors [13, 15] explain possible Wi-Fi architecture with multiple physical and link layers to support multiple frequency bands simultaneously. In [3,4,10], authors proposed the usage of 60 GHz frequency band to attain faster data transfer rate in wireless networks. Usage of high frequency band (e.g., 60 GHz) provides more bandwidth though coverage area is quite small. Singh et al. [1] proposed a method to assign different frequency bands to end-devices based on their distances from the access router by considering energy efficiency. However, multi type traffic and utilization are not taken into account. Infact, none of these works [1, 3, 4, 10, 13, 15] propose any scheduling algorithm for multi-band MRs considering multi-class traffic or perform any queuing analysis to measure difference performance metrics.

Other than our primary reports [16, 17], to the best of our knowledge, there have been no earlier works on scheduling and queue management for multi-band MRs that attempts to maximize utilization of available bands nor sharing of multiple bands to transmit different classes of traffic. In this paper, we have proposed a *novel* scheduling algorithm BSS, that aims at attaining maximum possible band utilization which exploits band sharing in multi-band systems and compared the performance of single band MRs with multi-band MRs by using both Non-Band Sharing Scheduling (NBSS) and proposed BSS.

The *objective* of this work is to analyze the performance of multi-band systems while ensuring maximum possible utilization through sharing of bands among different classes of traffic in order to increase performance of multi-band systems and determine the circumstances when multi-band systems or single band systems show better performance. The *contributions* of this work are: (i) proposing a novel scheduling algorithm BSS that aims at improved utilization of the multi-band systems and testing performance of BSS by using different allocation policies such as fastest server first, least utilization first, and slowest server first, (ii) developing an analytical model to evaluate the performance (utilization of bands, average class occupancy, packet drop rate, average delay, and throughput) of the proposed BSS, (iii) validating our analytical model by extensive simulations, (iv) comparing the performance of multi-band systems based on traffic conditions and class priority in order to find circumstances where each system shows better performance.

BSS considers multi-class Internet traffic and schedules them through alternate under-utilized frequency bands, thereby reducing packet loss and delay. The *results* of this work are: (i) the packet drop rate and throughput are significantly improved through proposed BSS, (ii) the simulation results validate our analytical model, (iii) low priority classes of traffics in single band systems can suffer long delay, and (iv) multi-band systems can suffer low band utilization under light traffic. Our proposed

scheduling algorithm and related analysis will help network engineers build next generation MRs with higher throughput and utilization, ensuring low packet loss of different classes of traffic.

The rest of the paper is organized as follows. In Section 2, scheduling model of single band systems is explained and followed by NBSS model in Section 3. In Section 4, the proposed BSS is explained. Section 5 consists of assumptions and notations for this paper. In Section 6, single band and multi-band with NBSS analyzed and followed by analysis of multi-band with proposed BSS in Section 7. In Section 9, we presents validation of the developed formulas with the simulation results. Then we investigate the performance of single band and multi-band. Finally, Section 10 has the concluding remarks.

2 Scheduling in Single Band Systems

Single band MRs use only one frequency band for all types of traffic. Fig. 1 shows

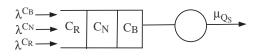


Fig. 1 Single band scheduling.

the scheduling model of a single band with arrival rates of different class of traffic: signaling traffic or Binding Update (C_B) , non-real time (C_N) , and real-time (C_R) traffic with λ^{C_B} , λ^{C_N} and λ^{C_R} arrival rates. All the traffic are queued and served by the single server with rate (μ_{Q_S}) based on the priority level of each class. Generally, C_B packets are given the highest priority, then C_N and C_R are served [18–20]. A problem of priority scheduling (of different traffic classes) of single band is that one type of packet may be served continuously while others may suffer starvation. To prevent such starvation, a threshold is used for each class. However, identifying an optimum threshold is another problem. In this paper, absolutely non-preemptive priority is used for each class for single band scheduling.

3 Non-Band Sharing Scheduling (NBSS) for Multi-band Systems

Commercial (simultaneous) multi-band MRs available today makes use of two different bands (2.4 GHz and 5GHz) for different types of devices in a home network. Laptops may connect to 2.4 GHz network while Wi-Fi-enabled TV and gaming devices may connect to 5 GHz network. This reduces interference with the heavily-used 2.4 GHz network (as cordless phones, microwave oven use similar band). In addition, video streaming can be done through the high frequency band. Future IEEE 802.11ad (WiGig) tri-band enabled devices, operating in 2.4, 5 and 60 GHz bands, are expected to deliver data at a much higher rate (up to 7 Gbps) [3, 4]. The main principle of

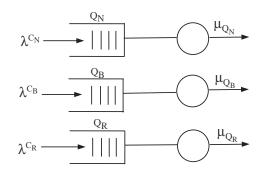


Fig. 2 Non-band sharing scheduling (NBSS) for multi-band systems.

today's simultaneous multi-band MR is the non-sharing of bands among different flows of traffic. Moreover, some of the devices today (such as, IPTV) mostly deal with real-time traffic. Based on this fact, we have assumed that each of the band of current simultaneous multi-band MR only deals with one type of traffic. This might be a slight deviation from the real MR used today. However, we have assumed this to compare our BSS scheduling with current simultaneous multi-band MR scheduling.

Fig. 2 shows NBSS of a simultaneous tri-band systems. Here, three bands are assumed to be used for three different classes of traffic: signaling traffic or Binding Update (C_B) , real-time (C_R) and non-real time (C_N) traffic. Each class of traffic is solely assigned to each designated frequency band as shown in Fig. 2 and we name the corresponding queues as Q_B , Q_R and Q_N . There will be absolutely no sharing of traffic among different bands even if one (or more) bands are under-utilized due to low traffic arrivals to those queues.

4 Band Sharing Scheduling (BSS) for Multi-band Systems

In this section, we explain the proposed BSS of multi-band MRs that promotes sharing of bands to maximize system utilization. We have considered three different queues (shown in Fig. 3), each of which corresponds to a frequency band of a simultaneous tri-band systems. As illustrated in Fig. 2, we consider three classes of traffic and each queue is designated for each class of traffic. However, unlike NBSS, in BSS (see Fig. 3) traffic of one class can flow through other queues which have empty slots, thereby ensuring better utilization of buffer spaces available. For example, if the Q_B has some empty spaces available and a bursty C_R traffic comes in, the overflowed C_R traffic can be queued in the Q_B and subsequently served (or sent) through the Q_B -server (transmitter).

4.1 Time and space priority

The time and space priority for the three queues of BSS are explained in Figs. 4, 5 and 6.

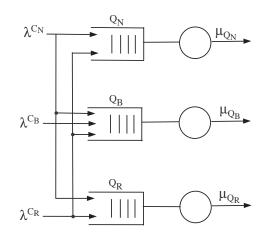


Fig. 3 Band sharing scheduling (BSS) for multi-band systems.

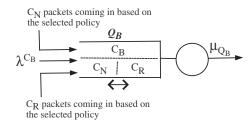


Fig. 4 Queue corresponding to Q_B band.

4.1.1 Q_B queue

For Q_B , C_B packets have the highest priority; C_R and C_N packets have dynamic priority based on arrival rates (see Eqns.(1) and (2)). Regarding space priority, C_B packets are queued in front of Q_B and if there are empty spaces available, other types (C_R and C_N) can be accommodated as shown in Fig. 4.

4.1.2 Q_R queue

 Q_R can have only C_R and C_N packets as shown in Fig. 5. C_R traffic has higher priority over C_N traffic. Therefore, Q_R can have C_N packets only if C_R packets cannot fill Q_R at any instant and there are C_N packets overflowed from Q_B or Q_N .

4.1.3 Q_N queue

Finally, Fig. 6 shows Q_N which is designated for C_N traffic. However, if there are empty spaces available in this queue, overflowed C_R traffic out of Q_B or Q_R can be enqueued in Q_N (see Fig. 3).

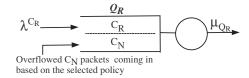


Fig. 5 Queue corresponding to Q_R band.

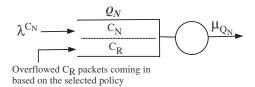


Fig. 6 Queue corresponding to Q_N band.

4.2 Priority

Priorities of different classes are taken into account while allowing traffic into Q_B . Priority of C_B packets in Q_B is $\sigma_{Q_B}^{C_B} = 1$. Priorities of other classes of traffic in Q_B are measured as follows:

$$\sigma_{Q_B}^{C_N} = \frac{\lambda^{C_R}}{\lambda^{C_B} + \lambda^{C_R} + \lambda^{C_N}} \tag{1}$$

$$\sigma_{Q_B}^{C_R} = \frac{\lambda^{C_N}}{\lambda^{C_B} + \lambda^{C_R} + \lambda^{C_N}} \tag{2}$$

If there are space in Q_B and both C_N and C_R types packets are overflowed from Q_N and Q_R , respectively, they will be enqueued to Q_B based on the priority Eqns. (1) and (2). If $\sigma_{Q_B}^{C_N} \ge \sigma_{Q_B}^{C_R}$, C_N packets will be enqueued after C_B packets. Otherwise, C_R packets will be enqueued after C_B packets. While Q_B is full and a C_B packet or higher priority packet is arrived, the lowest priority class packet is dropped. Similarly, C_N packets are queued to Q_R if there is a space in Q_R . While Q_R is full and there are C_N packets in Q_R , arrived C_R packets are enqueued by dropping C_N packets except C_N packet in service. Similar policy is used for Q_N .

4.3 BSS algorithm

We have considered the following two crucial factors to ensure improved performance of the multi-band systems:

 The unused buffer space of one queue (or band) can be used for other traffic types, thereby reducing the idle time of the system. Priorities of different traffic classes are also considered while selecting a particular type of packet over others.

Three types of allocation policies are used in BSS:

- Fastest server first (FSF),
- Least utilization first (LUF).
- Slowest Server First (SSF)

Queue allocation policies are explained as follows: (i) Attempts are first made to send different class of traffic through the designated frequency band; (ii) If there is overflow of C_R or C_N packets from Q_R or Q_N , they are forwarded to other servers based on the two principles: faster server first and slowest server first (computed by comparing μ_{Q_B} , μ_{Q_N} , and μ_{Q_R}) or lower utilization server (computed by $\lambda^{C_B} / \mu_{Q_B}$ for Q_B , $\lambda^{C_N} / \mu_{Q_N}$ for Q_N , and $\lambda^{C_R} / \mu_{Q_R}$ for Q_R); (iii) If there is no space available in the chosen queue, the packets are queued in the third queue (if there is space in it). Otherwise, packets are dropped from the system; (iv) The race between different classes of traffics is resolved through the use of priority explained in Section 4.2; (v) A similar policy is enforced while dealing with each class of traffic.

5 Assumption and Notations

In this section, we list assumptions and notations which are used for this paper.

5.1 Assumptions

To make the scheduling models for single band and multi-band systems analytically tractable, the following assumptions have been made:

(i) Packet arrival follows Poisson distribution, (ii) Type of queue discipline is FIFO with non-preemptive priority among various traffic classes.

5.2 Notations

The notations used in the analysis are listed below. To simplify our notation, we use $C \in \{C_B, C_N, C_R\}$ as the common notation for different traffic class types and $Q \in \{Q_B, Q_N, Q_R\}$ as the common notation for different queue types.

 N_Q Queue size of Q,

 λ^C Total packet arrival rate of class C,

 μ_Q Service rate at Q,

 $\sigma_{Q_B}^C$ Priority of class C traffic in Q_B ,

Common notations for class performance metrics in the system:

 δ^C Average delay of class C,

- n^C Average occupancy of class C,
- D^C Drop probability of class C,
- γ^C Throughput of class C,

Common notations for queue performance metrics in the system:

- δ_Q Average delay of packets in Q,
- n_Q Average occupancy of packets in Q,
- D_Q Drop probability of packets from Q,
- γ_Q Throughput of Q,

Common notations for class performance metrics in each queue:

- δ^C_Q Average delay of class C in Q,
- n_Q^C Average occupancy of class C in Q,
- D_Q^C Drop probability of class C from Q,
- χ^C_Q Total dropped packets of class C from Q,
- $\gamma^C_Q \qquad \text{Throughput of class } C \text{ in } Q,$

Common notations for the system performance metrics:

- δ Average delay of packets in the system,
- *n* Average occupancy of packets in the system,
- D Packet drop rate of the system,
- γ Throughput of the system.

6 Analysis of Single Band Scheduling and NBSS

In this section, we explain computation of various performance metrics in single band scheduling and NBSS.

We could have used M/M/1/N [21] formula rather than simulations to derive the performance metrics of NBSS by using the total arrival rate of each class, the total service rate and total buffer size of each band. The analytical formulas will closely approximate the real scenario because each class can only use one type queue in multi-band systems which use NBSS (see Fig. 2).

Standard equations of M/M/1/N [21] are listed as follows;

$$n_{MM1N} = \begin{cases} \frac{\rho - (N+1)\rho^{N+1} + N\rho^{(N+2)}}{\left(1 - \rho\right)\left(1 - \rho^{N+1}\right)} & \text{if } \rho \neq 1\\ \frac{N}{2} & \text{if } \rho = 1 \end{cases}$$
(3)

$$D_{MM1N} = \begin{cases} \frac{\rho^{N}(1-\rho)}{1-\rho^{N+1}} & \text{if } \rho \neq 1\\ \frac{1}{N+1} & \text{if } \rho = 1 \end{cases}$$
(4)

where the service rate, arrival rate and buffer size denoted by μ , λ and N, respectively, and $\rho = \lambda/\mu$. It can be noted that all the system performance metrics (e.g., average occupancy, packet delay, drop rate, throughput) can be obtained (or approximated) for NBSS when multi-band system are under heavily loaded traffics. The required parameters can be computed as follows:

$$\begin{split} \lambda^{All} &= \lambda^{C_B} + \lambda^{C_N} + \lambda^{C_R}, \, \mu_{All} = \mu_{Q_B} + \mu_{Q_N} + \mu_{Q_R} \\ N_{All} &= N_{Q_B} + N_{Q_N} + N_{Q_R}, \, \rho_{All} = \lambda^{All} / \mu_{All}. \end{split}$$

Therefore, the estimated occupancy of multi-band system can be obtained using the standard equation of M/M/1/N [21] by substituting $N = N_{All}$, $\rho = \rho_{All}$ into Eqns. (3) and (4) to obtain n and D, respectively.

However, the performance metrics for each class and the system which are under lightly loaded traffics cannot be approximated in a similar way because the system can only be heavily loaded by one type packet, or one server can be idle while other servers are busy. By using a similar approach as above, it is not possible to understand which type of packet has more influence on the system. To resolve that problem, each queue can be thought as of a single queue and each performance metrics can be found by using basic M/M/1/N Eqns. (3) and (4) [21] in NBSS because each class of traffic uses different bands (see Fig. 2 and assumption in Section 3). Moreover, the average occupancy, delay, drop rate and throughput of each priority class can be measured by using approximation formulas for the single band systems. There are some previous works [22, 23] in the literature regarding such formulas where the drop rate of each class [22], average class occupancy and delay [23] have been analytically formalized for non-preemptive priority classes by considering randomized push out mechanism and the packet in the server as a part of queue. However, none of the works has been justified by simulations. Therefore, extensive simulations have been used in this work to compare single and multi-band systems to obtain credible results.

We can also consider the performance of queues such as, what the average occupancy of Q_N is in multi band system which use NBSS. Indeed, the queue performance metric of a single band is equal to the overall performance of single band system and can be found by substituting $N = N_{All}$, $\rho = \rho_{All}$ into Eqns. (3) and (4) to obtain n and D, respectively. On the other hand, queue performances are equal to class performances in NBSS because each queue is used for different classes of traffics such as C_B traffic only is transferred over Q_B and not other queues. Therefore, $n^{C_B} = n_{Q_B}$, $\delta^{C_B} = \delta_{Q_B}$, $D^{C_B} = D_{Q_B}$ and $\gamma^{C_B} = \gamma_{Q_B}$ in NBSS. The values are also equal for other classes with the corresponding queues.

7 Analysis of BSS

In this section, we explain computation of various performance metrics in multi bands which uses proposed BSS.

7.1 Performance analysis of BSS

We could also have used M/M/1/N [21] formulas rather than simulations to derive metrics of BSS by using the total arrival rate of each class, the total service rate and

total buffer size of each band similar to NBSS. However, the analytical formulas will not reflect the real scenario. This is because in heterogeneous multi-server system packets may remain in the slower server queue, thereby increasing the packet delay and queue occupancy in BSS.

It can be noted that all of the system performance metrics (e.g., average occupancy, packet delay, drop rate, throughput) can be obtained (or approximated) for BSS which are under heavily loaded traffics. This cannot be approximated when the servers remain idle. For the system which are under heavily loaded traffic, the required parameters and performance metrics are similar to NBSS. Therefore, the estimated occupancy of BSS can be obtained using the standard equation of M/M/1/N [21] by substituting $N = N_{All}$, $\rho = \rho_{All}$ into Eqns. (3) and (4) to obtain *n* and *D*, respectively.

However, the performance metrics for each class cannot be approximated in a similar way because the system can only be heavily loaded by one type packet. By using similar approach as above, it is not possible to understand which type packet has more influence on the system. Indeed, the performance metrics cannot be approximated by considering each queue as a single queue as is done in NBSS because of sharing model (see Fig. 3). To resolve that problem, we will going to explain the formulas for class traffics in BSS case by case which are similar to our previous works [16, 17]. We present some alternative approximate results for the following cases in FSF allocation policy (similar manner can be used for SSF allocation policy):

Case 0: C_B packets are not overflowed at any time (general assumption).

- Case 1: Only C_N type packets are overflowed.
- Case 2: Both C_N and C_R types packets are overflowed.

Case 3: Only C_R type packets are overflowed.

We present the analysis for only two cases (Case 1 and 2). Similar methodology can be used to approximate the performance metrics of other cases based on allocation policies.

7.2 Case 1: Only C_N overflowed.

In this case, only C_N type packets are overflowed and assuming $\mu_{Q_R} > \mu_{Q_B}$. Hence, following approximations can be used to evaluate the performances of BSS for each class.

$$n^{C} = n_{Q}^{C} = \begin{cases} \frac{\rho_{T} - (N_{Q}+1)\rho_{T}^{N_{Q}+1} + N_{Q}\rho_{T}^{(N_{Q}+2)}}{\left(1-\rho_{T}\right)\left(1-\rho_{T}^{N_{Q}+1}\right)} & \text{if } \rho_{T} \neq 1\\ \frac{N_{Q}}{2} & \text{if } \rho_{T} = 1 \end{cases}$$
(5)

$$D^{C} = D_{Q}^{C} = \begin{cases} \frac{\rho_{T}^{N_{Q}}(1-\rho_{T})}{N_{Q}+1} & \text{if } \rho_{T} \neq 1\\ \frac{1-\rho_{T}}{1} & \text{if } \rho_{T} = 1 \end{cases}$$
(6)

Using n^{C} and D^{C} , the average delay and throughput for C_{B} and C_{R} types packets can be obtained as follows;

$$\delta^C = \delta^C_Q = \frac{n^C}{\lambda^C} \tag{7}$$

$$\gamma^C = \gamma_Q^C = \lambda^C (1 - D^C) \tag{8}$$

where $\rho_T = \lambda^C / \mu_Q$ where T can be B and R, C can be C_B and C_R , and Q can be Q_B and Q_R respectively, without considering the packet in service. (If we consider the packet in service, we need to use the similar approximation with [22] by considering C_N type packets in Q_B and Q_R .) However, the performance evaluation for C_N type is different from C_B and C_R types because the overflowed C_N packets are forwarded to Q_B and Q_R . Therefore, the overflowed C_N packets should be considered while deriving the performance metrics of C_N type packets. The average occupancy and drop rate of C_N type packets from Q_N can be found as;

$$n_{Q_N}^{C_N} = n_{Q_N} = \begin{cases} \frac{\rho_N - (N_{Q_N} + 1)\rho_N^{N_{Q_N} + 1} + N_{Q_N}\rho_N^{(N_{Q_N} + 2)}}{\left(1 - \rho_N\right)\left(1 - \rho_N^{N_{Q_N} + 1}\right)} & \text{if } \rho_N \neq 1\\ \frac{N_{Q_N}}{2} & \text{if } \rho_N = 1 \end{cases}$$
(9)

$$D_{Q_N}^{C_N} = D_{Q_N} = \begin{cases} \frac{\rho_N^{N_{Q_N}}(1-\rho_N)}{N_{Q_N}} & \text{if } \rho_N \neq 1\\ \frac{1-\rho_N^{N_{Q_N}+1}}{N_{Q_N}+1} & \text{if } \rho_N = 1 \end{cases}$$
(10)

where $\rho_N = \lambda^{C_N} / \mu_{Q_N}$. Eqns. (9) and (10) are also be considered the occupancy and drop rate of Q_N . To find C_N packet occupancy and drop rate in the proposed multiband system, we have to know the average occupancy of C_N packets in Q_R and Q_B . From the assumption (FSF allocation policy with $\mu_{Q_R} > \mu_{Q_B}$), it is known that the overflowed C_N packets are forwarded to Q_R first and then Q_B (The overflowed C_N packets are forwarded to Q_R for SSF allocation policy). Therefore, the overflowed C_N packets from Q_N can be measured as follows:

$$\chi_{Q_N}^{C_N} = \lambda^{C_N} D_{Q_N} \tag{11}$$

To find the average occupancy of C_N type packets in Q_R , the average occupancy of Q_R including C_R and C_N types packets is measured as follows;

$$n_{Q_R} = \begin{cases} \frac{\rho_R^{'} - (N_{Q_R} + 1)\rho_R^{' N_{Q_R} + 1} + N_{Q_R}\rho_R^{' (N_{Q_R} + 2)}}{\left(1 - \rho_R^{'}\right)\left(1 - \rho_R^{' N_{Q_R} + 1}\right)} & \text{if } \rho_R^{'} \neq 1\\ \frac{N_{Q_R}}{2} & \text{if } \rho_R^{'} = 1 \end{cases}$$
(12)

where $\rho'_R = \frac{\chi^{C_N}_{Q_N} + \lambda^{C_R}}{\mu_{Q_R}}$. Hence, the average occupancy of C_N type packets in Q_R is $n^{C_N}_{Q_R} = n_{Q_R} - n^{C_R}$. To find the occupancy of C_N type packets in Q_B , the overflowed C_N packets from Q_R should be measured by considering non-preemptive priority since C_N type packets have the second priority in Q_R . By using formula in [22], $D^{C_N}_{Q_R}$ can be measured by considering packet in service. However, we can also approximate without considering the packet in service. Therefore, the drop rate of C_N packets

from Q_R can be obtained by subtracting the drop rate of C_R type packet from the drop rate of Q_R including C_R and C_N types packets. Therefore, $D_{Q_R}^{C_N} = D_{Q_R} - D_{Q_R}^{C_R}$ where D_{Q_R} is the drop rate of Q_R measured by substituting $\rho = \rho'_R = \frac{\chi_{Q_N}^{C_N} + \lambda^{C_R}}{\mu_{Q_R}}$ and $N = N_{Q_R}$ in Eqn. (4). Hence, the overflowed C_N packets from Q_R can be calculated as follows:

$$\chi_{Q_R}^{C_N} = \chi_{Q_N}^{C_N} D_{Q_R}^{C_N}$$
(13)

To find the average occupancy of C_N type packets in Q_B , the average occupancy of Q_B including C_B and C_N types packets is measured as follows;

$$n_{Q_B} = \begin{cases} \frac{\rho'_B - (N_{Q_B} + 1)\rho'_B N_{Q_B} + 1 + N_{Q_B}\rho'_B (N_{Q_B} + 2)}{\left(1 - \rho'_B\right) \left(1 - \rho'_B N_{Q_B} + 1\right)} & \text{if } \rho'_B \neq 1\\ \frac{N_{Q_B}}{2} & \text{if } \rho'_{Q_B} = 1 \end{cases}$$
(14)

where $\rho'_B = \frac{\chi^{C_N}_{Q_R} + \lambda^{C_B}}{\mu_{Q_B}}$. Hence, the average occupancy of C_N type packets in Q_B is $n^{C_N}_{Q_B} = n_{Q_B} - n^{C_B}$. Therefore,

$$n^{C_N} = n_{Q_N} + n_{Q_R}^{C_N} + n_{Q_B}^{C_N}$$
(15)

The drop rate of C_N type packets from Q_B $(D_{Q_B}^{C_N})$ can be measured in a similar manner as is done in Q_R . Therefore, the drop rate of C_N packets from Q_B is:

$$D^{C_N} = D^{C_N}_{Q_B} = D_{Q_B} - D^{C_B}_{Q_B}$$
(16)

The drop rate of C_N type packets (D^{C_N}) is equal to the drop rate of C_N type packets from Q_B $(C_{Q_B}^{C_N})$ since C_N packets dropped from Q_N forwarded firstly Q_R and then Q_B . By using n^{C_N} in Eqns. (15) and the Little's Law formula, the delay of C_N cannot be calculated because the delay of C_N packets in Q_R and Q_B are needed to be considered by taking into account the high priority classes. Therefore, the delay and throughput can be calculated as follow by using modified Little's Law:

$$\delta^{C_N} = \frac{\chi_{Q_N}^{C_N}(\delta_{Q_R}^{C_R} + \frac{n_{Q_R}^{C_N}}{\chi_{Q_N}^{C_N}}) + \chi_{Q_R}^{C_N}(\delta_{Q_B}^{C_B} + \frac{n_{Q_B}^{C_N}}{\chi_{Q_R}^{C_N}}) + \lambda^{C_N}(\frac{n_{Q_N}}{\lambda^{C_N}})}{\lambda^{C_N}}$$
(17)

Therefore,

$$\delta^{C_N} = \frac{\chi_{Q_N}^{C_N} \delta_{Q_R}^{C_R} + \chi_{Q_R}^{C_N} \delta_{Q_B}^{C_B} + n^{C_N}}{\lambda^{C_N}}$$
(18)

The throughput of C_N traffic in the system will be as follow:

$$\gamma^{C_N} = \lambda^{C_N} (1 - D^{C_N}) \tag{19}$$

As a result, we have developed the average occupancy, drop rate, average delay, and throughput for C_B , C_N , and C_R classes and Q_B , Q_N and Q_R of BSS for *Case* 1: Only C_N type packets are overflowed.

7.3 Case 2: Both C_N and C_R overflowed

For Q_B queue, the number of packets overflowed from Q_N and Q_R goes to Q_B . Thus, the arrival rates of C_N and C_R types packets to Q_B which are equal to $\chi_{Q_N}^{C_N}$ and $\chi_{Q_R}^{C_R}$, respectively can be obtained as follows:

$$\chi_{Q_N}^{C_N} = \lambda^{C_N} D_{Q_N}^{C_N} \tag{20}$$

$$\chi_{Q_R}^{C_R} = \lambda^{C_R} D_{Q_R}^{C_R} \tag{21}$$

where $D_{Q_N}^{C_N} = D_{Q_N}$ and $D_{Q_R}^{C_R} = D_{Q_R}$ are the drop probabilities of C_N packets from Q_N and C_R packets from Q_R , respectively and can be measured by substituting $N = N_{Q_N}$ and $\rho = \frac{\lambda^{C_N}}{\mu Q_N}$, and $N = N_{Q_R}$ and $\rho = \frac{\lambda^{C_R}}{\mu Q_R}$ in Eqn. (4). Now, the total (effective) arrival rate of all class of traffic in Q_B can be obtained as follows:

$$\lambda_{Q_B} = \lambda^{C_B} + \chi_{Q_N}^{C_N} + \chi_{Q_R}^{C_R} \tag{22}$$

Let us assume that the priority of C_R packets is higher than that of C_N packets in Q_B . Therefore, while computing the drop rate and average occupancy of C_R packet in Q_B , we can safely consider only C_B and C_R packets in Q_B . Let us define utilization in Q_B considering only C_B and C_R types packets be $\rho_{BR} = \frac{\lambda^{C_B} + \chi_{Q_R}^{C_R}}{\mu_{Q_B}}$. Thus, the drop rate of C_B packet from Q_B $(D_{Q_B}^{C_B})$ and the average occupancy of C_B packet in Q_B $(n_{Q_B}^{C_B})$ can be obtained by substituting $N = N_{Q_B}$ and $\rho = \rho_B = \frac{\lambda^{C_B}}{\mu_{Q_B}}$ in Eqns. (4) and (3), respectively. The total C_B and C_R packets drop rate $(D_{Q_B}^{C_BR})$ and average occupancy $(n_{Q_B}^{C_BR})$ in Q_B can be obtained by substituting $N = N_{Q_B}$ and $\rho = \rho_{B_R}$ in Eqns. (4) and (3), respectively. Therefore, $D_{Q_B}^{C_R} = D_{Q_B}^{C_{B_R}} - D_{Q_B}^{C_B}$ and $n_{Q_B}^{C_R} = n_{Q_B}^{C_{B_R}} - n_{Q_B}^{C_B}$. Hence, the total drop rate and average occupancy of C_R type will be

$$n^{C_R} = n_{Q_R} + n_{Q_B}^{C_R} \tag{23}$$

$$D^{C_R} = D^{C_R}_{Q_B} = D^{C_{BR}}_{Q_B} - D^{C_B}_{Q_B}$$
(24)

 $D^{C_R} = D_{Q_B}^{C_R}$ since the only dropped C_R packet from Q_B will be dropped from the system. Following a similar approach as the drop rate and average occupancy of C_N in Q_B by considering C_B , C_R , and C_N types packets in Q_B , we can compute the average occupancy and drop rate of C_N packets as follow;

$$n^{C_N} = n_{Q_N} + n_{Q_B}^{C_N} \tag{25}$$

$$D^{C_N} = D^{C_N}_{Q_B} = D_{Q_B} - D^{C_{BR}}_{Q_B}$$
(26)

where D_{Q_B} is the drop rate of Q_B including dropped C_B , C_R , and C_N types packets and can be obtained by substituting $N = N_{Q_B}$ and $\rho = \rho_{BRN} = \frac{\lambda^{C_B} + \chi^{C_R}_{Q_R} + \chi^{C_N}_{Q_N}}{\mu_{Q_B}}$ in Eqns. (4). The average C_R and C_N packets delays can be calculated as in *Case 1* by considering priority as follows:

$$\delta^{C_R} = \frac{\chi^{C_R}_{Q_R}(\delta^{C_B}_{Q_B} + \frac{n^{C_R}_{Q_B}}{\chi^{C_R}_{Q_R}}) + \lambda^{C_R}(\frac{n_{Q_R}}{\lambda^{C_R}})}{\lambda^{C_R}}$$
(27)

Therefore;

$$\delta^{C_R} = \frac{\chi^{C_R}_{Q_R} \delta^{C_B}_{Q_B} + n^{C_R}}{\lambda^{C_R}} \tag{28}$$

and

$$\delta^{C_N} = \frac{\chi_{Q_N}^{C_N} \delta_{Q_B}^{C_{BR}} + n^{C_N}}{\lambda^{C_N}}$$
(29)

where $\delta_{Q_B}^{C_{BR}} = \frac{n_{Q_B}^{C_{BR}}}{\lambda^{C_B} + \chi_{Q_R}^{C_R}}$. By using Eqns. (24) and (26) as in *Case 1*, the throughput of C_N and C_R types packet can be measured.

8 System Performance Metrics

In this section, system performance metrics calculation for multi band systems (applied to both NBSS and BSS) are presented.

8.1 Band utilization

Utilization is the percentage of time the server is busy. We have computed the band utilization through simulations by using the ratio of the amount of time the server was found busy to the total time of simulation in each run.

8.2 Average occupancy

We have taken the total of the average class occupancies of three classes of multiband systems in order to compare multi-band systems with single band systems. The total average occupancy of multi-band system (in all queues) can be computed as follows:

$$n = n^{C_B} + n^{C_N} + n^{C_R} ag{30}$$

8.3 Drop probability

After finding the drop rate of each class traffic, we have computed the packet drop rate of multi-band systems as follows:

$$D = \frac{\lambda^{C_B} D^{C_B} + \lambda^{C_N} D^{C_N} + \lambda^{C_R} D^{C_R}}{\lambda^{C_B} + \lambda^{C_N} + \lambda^{C_R}}$$
(31)

8.4 Throughput

The total throughput of multi-band systems can be obtained as follows:

$$\gamma = \gamma^{C_B} + \gamma^{C_N} + \gamma^{C_R} \tag{32}$$

8.5 Average packet delay

The average delay of each packet in multi-band systems can be obtained as follows;

$$\delta = \frac{\lambda^{C_B} \delta^{C_B} + \lambda^{C_N} \delta^{C_N} + \lambda^{C_R} \delta^{C_R}}{\lambda}$$
(33)

where $\lambda = \lambda^{C_B} + \lambda^{C_N} + \lambda^{C_R}$.

9 Results

We have written discrete event simulation programs in MATLAB environment by taking into account all the assumptions and scheduling policies mentioned in Sections 2, 3 and 4. We have followed M/M/1/N and M/M/3/N [21] procedures for the implementation of simulation programs. We have kept equal buffer lengths (of 50 packets) for each multi-band queue. Buffer lengths are kept small [24], similar to real routers to reduce packet delay. However, to have fair comparison with the single band, total buffer length for single band is used to hold 150 packets which is three times of the length of multi-band buffers. C_R and C_N packets are assumed to be 512 bytes [4, 25] whereas C_B packets are assumed to be 64 bytes. The service rates of Q_B , Q_N and Q_R are kept 27, 75 and 132 packets/sec which is proportional to service rates of multi-band routers [4]. Single band MRs can only have one band; therefore, the highest service rate in multi-band MRs (i.e., 132 packets/sec) is used for the service rate of single band MRs. We ran each simulation with 100000 samples for 20 trials having different traffic class arrival rates as follows:

$$\lambda^{C_B} = (i) = \{i\}, \lambda^{C_N} = \{3\lambda^{C_B}\}, \lambda^{C_R} = \{10\lambda^{C_B}\}$$
 where $i = 1, 2, 3, \dots, 20$.

We ran simulations with increased arrival rates of all types of traffic to observe the impact of heavy traffic on the multi-band system. The arrival rate of C_B and C_N types packets are increased slowly in each trial whereas C_R traffic arrival rate is increased at a much higher rate. This will saturate Q_R and we explain the impact of this overflow on different performance parameters of single band and multi-band systems.

9.1 Validation of developed analytical formulas

In this subsection, we show the simulation performance metrics results for multi-band which uses BSS and compare them with those produced by the analytical expressions derived in Section 7 to validate our model. Both simulation and analytical expressions are results of SSF allocation policy.

9.1.1 Average queue occupancy

Fig. 7 represents the average queue occupancy of multi-band system obtained through simulations and analytical model. The simulation and analytical approximation results are very close to each other. The occupancy of all queues are very low because of lower arrival rate. When the arrival of C_B and C_N packets are increased slowly wheres the arrival rate of C_R increased sharply. Therefore, C_R packets are distributed to Q_B and Q_N . Hence, all bands occupancy is higher. Q_B occupancy is higher because the overflowed C_R packets are forwarded first Q_B then Q_N and the waiting time of C_R packets in Q_B is higher than Q_B . For $\lambda^{C_B} = 18$, 19, and 20, the queues occupancies reach their maximum capacity.

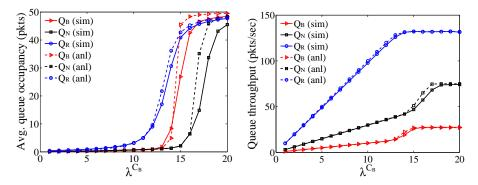


Fig. 7 Average queue occupancy of multi-band system which uses BSS obtained through simulations and analytical model.

Fig. 8 Queue throughput of multi-band system which uses BSS obtained through simulations and analytical model.

9.1.2 Queue throughput

Fig. 8 represents the queues throughput for multi-band system which uses BSS. Again the simulation results closely match the analytical ones. The throughput of queues are slowly increased while increasing the arrival rates of the classes. After reaching the maximum throughput capacity, they are fixed. The throughput of Q_B and Q_N are lower than Q_R throughput due to the lower service rates of Q_B and Q_N .

9.1.3 Average class occupancy

Fig. 9 shows the average class occupancy of multi-band system which uses BSS obtained through simulations and analytical model. The simulation and analytical results are very close to each other. The class occupancy of C_N and C_B classes are very low as their service rate is higher than their arrival rates. However, this is not

(style) $-C_{\rm R}$ (sim) $-C_{\rm R}$ (anl) $-C_{\rm R}$ (anl) -

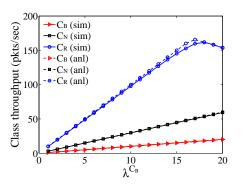


Fig. 9 Average class occupancy of multi-band system which uses BSS obtained through simulations and analytical model.

Fig. 10 Class throughput of multi-band system which uses BSS obtained through simulations and analytical model.

the case for C_R class where its arrival rate is higher than Q_R service rate; hence, the excessive C_R packets are enqueued in other two queues, thereby increasing the average occupancy of C_R class.

9.1.4 Class throughput

Fig. 10 shows the class throughput for multi-band system which uses BSS. Again the simulation results closely match the analytical ones. The throughput of C_B and C_N classes are lower than the throughput of C_R due to the low arrival rate of C_B and C_N . However, the throughput of C_R rises as we use very high arrival rates in subsequent trials.

9.2 Comparison of single band scheduling, NBSS and BSS

In this subsection, we have used SSF allocation policy in BSS to compare multiband system which uses BSS with single band and multi-band system which uses NBSS because SSF allocation in BSS represents the worst case scenario of multiband system which uses BSS.

9.2.1 Band utilization

Utilization is a performance measurement that indicates how efficiently bands are used and whether there is any unused capacity of the system. Fig. 11 shows the band utilization for single band system and multi-band system which uses NBSS. The single band utilization is lower than all the bands of the multi-band system for low arrival traffics. Gradually increasing arrival rates saturates the single band and makes it reach its maximum capacity. Then all arrived new packets are dropped. However, the multi-band system uses multiple queues to serve different packet types. In spite of some improvement comparing to the single band by considering high arrival rates, Q_R of the multi-band can be saturated by high C_R packets arrival. Therefore, the band utilization of Q_B utilization and Q_N utilization are lower than Q_R utilization.

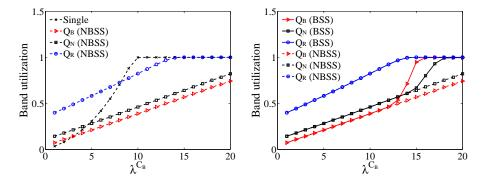


Fig. 11 Band utilization of single band system and multi-band system which uses NBSS.

Fig. 12 Band utilization of multi-band systems obtained using BSS and NBSS.

On the other hand, BSS distributed C_R type packets to Q_B and Q_N as showed in Fig. 12. When the arrival rates are low (in $\lambda^{C_B} = 1,...,13$) compared to the capacity of each queue, all the queues have similar utilization for BSS and NBSS. However, for $\lambda^{C_B} = 14,...,20$, the utilization of Q_B and Q_N are higher for BSS than NBSS. This is because increased number of C_R packets are dropped in NBSS whereas in BSS, they are accommodated in Q_B and Q_N , thereby improving their utilization and maximizing the system performance.

9.2.2 Average class occupancy

Fig. 13 shows the average packet occupancy of each class of traffic for the single band system and multi-band system which uses NBSS. C_B and C_N traffic occupancies are low for both the single and multi-band system because of low arrival rates and the priority order of classes in the single band system. When C_R arrival rates are increased, C_R occupancy sharply increases in the single band. However, it slowly increases in the multi-band system because of higher total service rate of the multi-band system and using a different queue to process only C_R traffic rather than process C_B and C_N then C_R type packets as in the single band.

Fig. 14 shows the average packet occupancy of each class of traffic for multiband system obtained using BSS and NBSS. The occupancy for C_R traffic ($\lambda^{C_B} =$ 14,...,20) in BSS is higher than NBSS. This is because excessive C_R packets are immediately dropped from the system in NBSS and these lost packets do not come into account in occupancy calculations. On the contrary, in BSS the overflowed C_R packets get chances to be enqueued in Q_B and Q_N before being dropped. C_R packets are the second priority packets in Q_B and Q_N and they have to wait for C_B and C_N packets, respectively before being scheduled for service. Hence, it increases the occupancy of C_R packets.

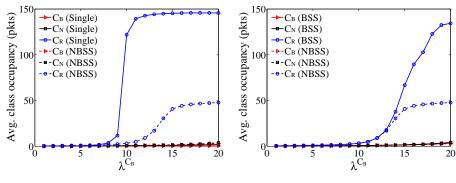


Fig. 13 Average class occupancy of single band system and multi-band system which uses NBSS.

Fig. 14 Average class occupancy of multi-band system obtained using BSS and NBSS.

9.2.3 Class throughput

Fig. 15 shows the throughput of each class of traffic for the single band system and multi-band system which uses NBSS. C_B and C_N traffic throughput are increasing for both single band and multi-band systems while the arrival rates increased until $\lambda^{C_B} = 10$. When C_N and C_B arrival rates are increased, C_R traffic throughput is going to be lower for the single band due to the fact that the priority level of C_B and C_N type packets are higher than C_R type packets. However, C_R traffic throughput in the multi-band has higher throughput and increasing until C_R traffic reaches the service rate of Q_R while it does not affect the throughput of C_B and C_N type packets because of distinct queues and higher total service rate. In single band systems, it is expected to have lower throughput for C_N and C_R type packets while increasing C_B traffic arrival rate because C_B has the highest priority.

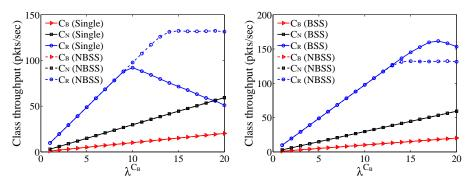


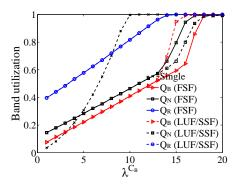
Fig. 15 Class throughput of single band system and multi-band system which uses NBSS.

Fig. 16 Class throughput of multi-band system obtained using BSS and NBSS.

Fig. 16 shows the throughput of each class for multi-band system obtained using BSS and NBSS. The throughput of C_N and C_B classes are increased with the increase

of their arrival rates for both BSS and NBSS. However, throughput of C_R class for NBSS is saturated at μ_{Q_R} (= 132 pkts/sec) when the C_R arrival rate reaches this value. However, C_R class throughput for BSS gets much higher (due to sharing of other under-utilized bands) and reaches its peak value at λ^{C_B} =18. After that, it starts to decrease slowly due to the impact of the increased arrival rates of other classes (C_B and C_N classes) that results in less available space for the overflowed C_R packets in BSS.

According to above results, the following observations are obtained: (i) the performance of multi-band which uses BSS is better than the performance of single band and multi-band which uses NBSS, (ii) though improved band utilization in BSS, the both NBSS and BSS do not use band efficiently as the single band while system is under low traffic, (iii) the highest priority class of traffic in single band can have less delay than same class traffic in multi-band for both BSS and NBSS, (vi) under heavy traffic, the lower priority class of traffic in single band has longer waiting time (in queue) than the same class traffic in multi-band for both BSS and NBSS, and (v) BSS significantly improves the throughput of the system while causing small amount of delay for the overflowed packets of classes.



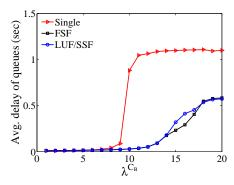


Fig. 17 Band Utilization of single band system and multi band system obtained by using FSF, LUF and SSF in BSS.

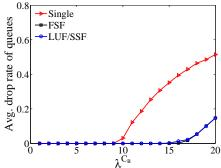


Fig. 19 Packet drop rate of single band system and multi band system obtained by using FSF, LUF and SSF in BSS.

Fig. 18 Packet delay of single band system and multi band system obtained by using FSF, LUF and SSF in BSS.

9.3 Comparison of single band system and multi band system obtained by using FSF, LUF, and SSF allocations in BSS.

In this subsection, we also observe the performance of FSF, LUF, and SSF allocation policies of multi-band system which uses BSS with the single band system by comparing class of traffic and the systems performances. Because of our inputs for simulation, performance of SSF is exactly matched with LUF performances. We have realized that overflow C_R packets firstly enqueued to Q_B for LUF as it is in SSF because λ^{C_B}/μ_{Q_B} is always smaller than λ^{C_N}/μ_{Q_N} for our realistic experiment inputs. We have also tested LUF for other inputs when the overflowed C_R packets are first enqueued to sometimes Q_B or Q_N . However, these inputs do not represent the real case scenario that was discussed at the beginning of Section 9. Therefore, we have kept input as realistic as possible and we have used LUF/SSF to represent both LUF and SSF allocations in the following figures because their performances are equal under these circumstances.

9.3.1 Band utilization, packet delay, and drop rate of single band system and multi-band system which uses BSS

The band utilization results for each trial are shown in Figs. 17. The single band utilization is lower than all queues of FSF and LUF/SSF under light traffic. However, under heavy traffic, the multi-band utilization increases gradually but not as fast as the single band utilization. Q_B utilization of FSF is the lowest because of the low arrival rates of C_B packets and forwarding of the overflowed C_R packets to Q_N first, then Q_B when the system overwhelming with C_R type packets. The bands utilization of LUF varies because forwarding C_R class packet to other queues depends on the rate of λ/μ (here every time forwarding C_R class packet to Q_B first than Q_N as in SSF). Therefore, Q_B utilization of FSF is lower than Q_N utilization and it reverse for LUF and SSF after $\lambda^{C_B} = 15$. When the system reaches the maximum capacity in multi-band, the utilization of bands is similar for both FSF and LUF/SSF allocations. However, it is hard to understand whether FSF band utilization is better than LUF/SSF band utilization.

The average queue delay and drop rate results for each trial are given in Figs. 18 and 19, respectively. Packet delay and drop rate in single band and multi-band are significantly low while system is under light traffic. However, under heavy traffic, the delay of the single band sharply increases and saturates at its maximum capacity. While there is no significant differences between the average delay of FSF and LUF/SSF in the multi-band system, average delay of FSF and LUF/SSF is at least two times lower than delay of single band.

In Fig. 19, the average drop rate of the multi-band for FSF and LUF/SSF is found to be lower than the single band because the total service rate of the multi-band is almost two times of that of the single band. It is also interesting to see that FSF drop rate are similar to LUF/SSF drop rate.

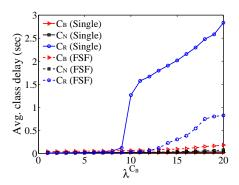
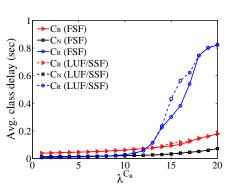


Fig. 20 Average class delay of FSF and Single.



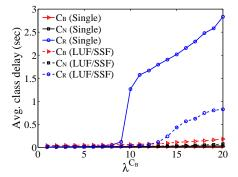
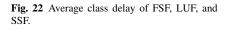


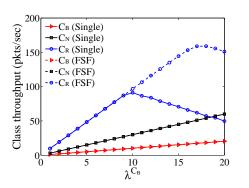
Fig. 21 Average class delay of LUF, SSF and Single.



9.3.2 Average class delays and throughput

The average class delays for each trial are given in Figs. 20, 21, and 22. C_B and C_N class delays in the single band are low. Under heavy C_R traffic, C_R class delay sharply increases in the single band because of priority order of the single band (C_B , C_N , then C_R). Interestingly, the total service rate of the proposed multi-band is almost two times higher than the service rate of the single band, C_R class delay of the single band is at least three times higher than C_R class delay of the multi-band (see Fig. 20 and 21). Although LUF/SSF allocation in BSS for multi-band shows notable performance for C_R traffic, FSF is found to be better than LUF/SSF (see Fig. 22).

The class throughput results for each experiment are given in Figs. 23, 24, and 25. C_B and C_N traffic throughput are increasing in both the single band and multiband systems while arrival rates are increased. When C_R , C_B and C_N traffic arrival rates are increased, C_R traffic throughput is going to be lower for the single band because C_B and C_N traffics get all band for themselves after $\lambda^{C_B} = 10$. However, C_R traffic throughput in the multi-band has higher throughput and increasing until Q_R , Q_N and Q_B have spaces to serve C_R traffics. After C_B and C_N traffic arrival passed the service rate of Q_B and Q_N , respectively, C_R throughput is decreased after



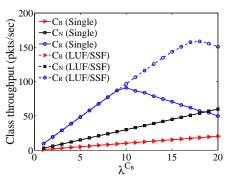


Fig. 23 Class throughput of FSF and Single.

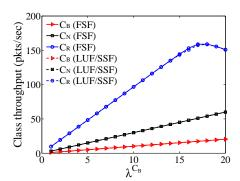


Fig. 24 Class throughput of LUF, SSF, and Single.

Fig. 25 Class throughput of FSF, LUF, and SSF.

 $\lambda^{C_B} = 17$ and will be a constant after some point. It is also interesting that there is not much performance differences between FSF and LUF/SSF.

According to systems and class-wise analysis results, the following observations are obtained: (i) the performance of multi-band system which uses BSS (for three allocation policies) is better than the single band architecture under heavy traffic, (ii) the FSF, LUF and SSF allocations do not use bands efficiently as single band while system is under low traffic, (iii) the LUF allocation can be show similar performance with SSF or FSF, and (iv) FSF allocation policy in multi-band system shows the best performance. (v) although FSF has less delay than LUF and SSF for C_R class, there is no significant difference between throughput of FSF, LUF, and SSF allocation policies.

9.4 Summary of Results

After analyzing both the systems based on class-wise and queue-wise and systemwise performances, following results are obtained: (i) Proposed BSS scheduling can ensure maximum possible utilization in order to increase performance through the sharing of capacities among the bands in the multi-band systems, (ii) single band system usage is recommended when systems are under lower traffic arrivals, (iii) multi-band system usage is recommended when systems are under heavy traffic arrivals, (iv) class priority in single band plays a crucial role in class performance, (v) slowest server first and least utilization first allocation policies in the multi-band system which uses BSS show similar affect on the system performances, and (vi) class priority in multi-band system which uses BSS has significant impact on the system performance.

10 Conclusion

In this paper, we have proposed a novel scheduling algorithm for multi-band mobile routers that exploits band sharing. Analytical model of the proposed scheduling algorithm is presented through two cases based on class priorities. Developed analytical performance metrics have been validated by extensive simulations. In addition, performance of single and multi-band systems under realistic scenarios have been compared by using extensive simulation. Results show that proposed scheduling model can ensure maximum possible utilization in order to increase performance through the sharing of capacities among the bands in the multi-band systems. The results obtained in this paper can help network engineers to develop efficient routers, and also end-users to identify suitable routers to fulfill their needs.

References

- H. Singh, J. Hsu, L. Verma, S. S. Lee, and C. Ngo, "Green operation of multi-band wireless LAN in 60 GHz and 2.4/5 GHz," in *Consumer Communications and Networking Conference (CCNC)*, Las Vegas, NV, Jan 9-12, 2011, pp. 787–792.
- 2. F. Richter, "Smartphone sales break the billion barrier," Sep. 2013, Accessed: Feb. 12, 2014. [Online]. Available: http://www.statista.com/chart/777/global-connected-device-shipments/
- R. Daniels and R. Heath, "60 ghz wireless communications: emerging requirements and design recommendations," *IEEE Vehicular Technology Magazine*, vol. 2, no. 3, pp. 41–50, Sep. 2007.
- E. Perahia, C. Cordeiro, M. Park, and L. L. Yang, "IEEE 802.11ad: Defining the next generation multi-gbps Wi-Fi," in 7th IEEE Consumer Communications and Networking Conference (CCNC), Las Vegas, NV, Jan 9-12, 2010.
- T. Heath, B. Diniz, E. V. Carrera, W. M. Jr., and R. Bianchini, "Energy conservation in heterogeneous server clusters," in *Principles and Practice of Parallel Programming*, Chicago, IL, June 15-17, 2005, pp. 186–195.
- N. Kumar, N. Chilamkurti, J. Park, and D. Park, "Load balancing with fair scheduling for multiclass priority traffic in wireless mesh networks," in *Future Information Technology*, ser. Communications in Computer and Information Science, J. Park, L. Yang, and C. Lee, Eds. Springer Berlin Heidelberg, 2011, vol. 184, pp. 101–109.
- N. Lu and J. Bigham, "Utility-maximization bandwidth adaptation for multi-class traffic qos provisioning in wireless networks," in *1st ACM International Workshop on Quality of Service &Amp; Security in Wireless and Mobile Networks*, Montreal, Canada, 2005, pp. 136–143.
- A. Ghosh, S. Ha, E. Crabbe, and J. Rexford, "Scalable multi-class traffic management in data center backbone networks," *IEEE Journal on Selected Areas in Communications*, vol. 31, no. 12, Dec 2013.
 I. F. Akyildiz, D. M. Gutierrez-Estevez, and E. C. Reyes, "The evolution to 4G cellular systems:
- LTE-advanced," *Physical Communication*, vol. 3, pp. 217–244, March 2010.
- S. Singh, R. Mudumbai, and U. Madhow, "Distributed coordination with deaf neighbors: Efficient medium access for 60 GHz mesh networks," in *IEEE INFOCOM*, San Diego, CA, March 14-19, 2010.

- Y. Lin, W. Lai, and R. Chen, "Performance analysis for dual band PCS networks," *IEEE Transactions* on Computers, vol. 49, pp. 148–159, Feb 2000.
- K. Doppler, C. Wijting, T. Henttonen, and K. Valkealahti, "Multiband scheduler for future communication systems," *I. J. Communications, Network and System Sciences*, vol. 1, no. 1, pp. 6744 – 6748, Feb 2008.
- L. Verma and S. S. Lee, "Multi-band Wi-Fi systems: A new direction in personal and community connectivity," in *IEEE International Conference on Consumer Electronics (ICCE)*, Las Vegas, NV, Jan 9-12, 2011, pp. 665–666.
- R. Samanta, G. Sanyal, and P. Bhattacharjee, "Study and analysis of cellular wireless networks with multiclass traffic," in *IEEE International Advance Computing Conference*, Patiala, Mar. 6-7 2009, pp. 1081–1086.
- M. N. Alqahtani, W. N. L. Mahadi, and T. F. Tengkumohmed, "Design of multi band antenna for wireless communication," in 2010 IEEE International Conference on Semiconductor Electronics, Melaka, June 28-30, 2010, pp. 338–343.
- M. S. Hossain, H. Narman, and M. Atiquzzaman, "A novel scheduling and queue management scheme for multi-band mobile routers," in *IEEE International Conference on Communications (ICC)*, Budapest, Hungary, June 9-13, 2013.
- 17. H. Narman, M. S. Hossain, and M. Atiquzzaman, "Multi class traffic analysis of single and multiband queuing system," in *IEEE Global Communications Conference (GLOBECOM)*, Atlanta, GA, Dec 9-13, 2013.
- M. S. Hossain, M. Atiquzzaman, and W. Ivancic, "Scheduling and queue management for multi-class traffic in access router of mobility protocol," in *IEEE HPCC*, Melbourne, Australia, Sept 1-3, 2010, pp. 653–658.
- N. Nasser, L. Karim, and T. Taleb, "Dynamic multilevel priority packet scheduling scheme for wireless sensor network," *IEEE Transactions on Wireless Communications*, vol. 12, no. 4, pp. 1536–1276, Feb 2013.
- M. Al-Sanabani, S. Shamala, M. Othman, and Z. Zukarnain, "Multi-class bandwidth reservation scheme based on mobility prediction for handoff in multimedia wireless/mobile cellular networks," *Wireless Personal Communications*, vol. 46, no. 2, pp. 143–163, 2008.
- D. Gross, J. Shortle, J. Thompson, and C. M. Harris, *Fundamentals of Queueing Theory*. Wiley-Interscience, Aug 2008.
- K. E. Avrachenkov, N. O. Vilchevsky, and G. L. Shevlyakov, "Priority queueing with finite buffer size and randomized push-out mechanism," *Performance Evaluation*, vol. 61, Oct 2005.
- V. Zaborovsky, O. Zayats, and V. Mulukha, "Priority queueing with finite buffer size and randomized push-out mechanism," in *International Conference on Networking*, Menuires, Apr 11-16, 2010, pp. 316–320.
- G. Appenzeller, I. Keslassy, and N. McKeown, "Sizing router buffers," Computer Communication Review, vol. 34, pp. 281–292, Oct 2004.
- G. Ahn, A. T. Campbell, A. Veres, and L. Sun, "Supporting service differentiation for real-time and best-effort traffic in stateless wireless ad hoc networks (SWAN)," *IEEE Transactions on Mobile Computing*, vol. 1, pp. 192–207, Sept 2002.



Husnu S. Narman received his B.S. in Mathematics from Abant Izzet Baysal University, Turkey and M.S. in Computer Science from University of Texas at San Antonio, Texas, USA in the year 2006 and 2011, respectively. Currently he is working towards his Ph.D. in the School of Computer Science at University of Oklahoma. His research interests are in queuing theory, network management, network topology, and cloud computing.



Md. Shohrab Hossain received his B.Sc. and M.Sc. in Computer Science and Engineering from Bangladesh University of Engineering and Technology (BUET), Dhaka, Bangladesh in the year 2003 and 2007, respectively. He obtained his Ph.D. degree from the School of Computer Science at the University of Oklahoma, Norman, OK, USA in December, 2012. He is currently serving as an Assistant Professor in the Department of Computer Science and Engineering at Bangladesh University of Engineering and Technology (BUET), Dhaka, Bangladesh. His research interests include mobility of IPv6 networks, mobility models, security, scalability and survivabil-

ity of mobile networks, Cloud Computing. He has several conference and journal papers published by IEEE and Springer.



Mohammed Atiquzzaman obtained his M.S. and Ph.D. in Electrical Engineering and Electronics from the University of Manchester (UK). He is currently holds the Edith Kinney Gaylord Presidential professorship in the School of Computer Science at the University of Oklahoma, and is a senior member of IEEE.

Dr. Atiquzzaman is the Editor-in-Chief of Journal of Networks and Computer Applications, founding Editor-in-Chief of Vehicular Communications and has served/serving on the editorial boards of IEEE Communications Magazine, International Journal on Wireless and Optical Communications, Real Time

Imaging journal, Journal of Communication Systems, Communication Networks and Distributed Systems and Journal of Sensor Networks. He also guest edited 12 special issues in various journals. He has served as co-chair of IEEE High Performance Switching and Routing Symposium (2011 and 2003) and has served as symposium co-chairs for IEEE Globecom (2006, 2007, 2014) and IEEE ICC (2007, 2009, 2011, 2012) conferences. He co-chaired ChinaComm (2008), and SPIE Next-Generation Communication and Sensor Networks (2006) and the SPIE Quality of Service over Next Generation Data Networks conferences (2001, 2002, 2003, 2005). He was the panels co-chair of INFOCOM05, and is/has been in the program committee of numerous conferences such as INFOCOM, ICCCN, and Local Computer Networks. He serves on the review panels of funding agencies such as the National Science Foundation and National Research Council (Canada) and Australian Research Council (Australia). In recognition of his contribution to NASA research, he received the NASA Group Achievement Award for outstanding work to further NASA Glenn Research Centers effort in the area of Advanced Communications/Air Trafc Managements Fiber Optic Signal Distribution for Aeronautical Communications project. He is the co-author of the book Performance of TCP/IP over ATM networks and has over 270 refereed publications which are accessible at www.cs.ou.edu/~atiq. His research interests are in communications switching, transport protocols, wireless and mobile networks, ad hoc networks, satellite networks, Quality of Service, and optical communications. His research has been funded by National Science Foundation (NSF), National Aeronautics and Space Administration (NASA), U.S. Air Force, Cisco, Honeywell, Oklahoma Department of Transportation, Oklahoma Highway Safety Office through grants totaling over \$7M. His publications can be accessed at www.cs.ou.edu/~atiq.